



Sales@TotalAirEnergy.com www.TotalAirEnergy.com Phone 206.454.7070 Fax 206.892.9644 727 S. Kenyon St., Seattle, WA 98108







A.C.T. Dust Collectors offer the ultimate in air filtration. Whether your application includes welding smoke, grinding dust, cutting table fume, shot blasting, sanding, thermal spray, coating, bulk powder handling or any process that generates dust, we have the solution. The *downward airflow technology* maximizes airflow in the collector to assist dust separation. With capabilities up to 100,000 CFM and more, we have the system to maximize your air filtration.

The operation of our A.C.T. dust collectors is simple and uses proven technology. The industry best **A.C.T. Nano-Elite high efficiency cartridge filters** remove 99.9% of the particulate from the air stream. The cleaned air is then directed to the location of your choice, either returned to the facility or exhausted to the environment.

Every A.C.T. Dust Collector is equipped with a **venturi-assisted reverse-pulse filter cleaning system** and a **digital, solid state pulse control panel.** The controls utilize an on-board pressure switch allowing on-line, on-demand and down-time cleaning. A weatherproof housing protects the controls for long, trouble-free life.

Perhaps the most popular feature is our exclusive **ACTion-Lock Quick-Release filter door.** Only aluminum and stainless steel parts are used in the construction of the door cam and mounting brackets for maximum durability in any environment. Simply set the door in place and pull the handle down to lock the cam. Lift the handle for quick-release. When manufacturing this dust collector we eliminated the filter support frame or "yoke" cantilevered off the tube sheet of the collector. By eliminating this, we removed the obstruction that can interfere with the pulse-clean process, thereby improving the cartridge cleaning and extending filter life.

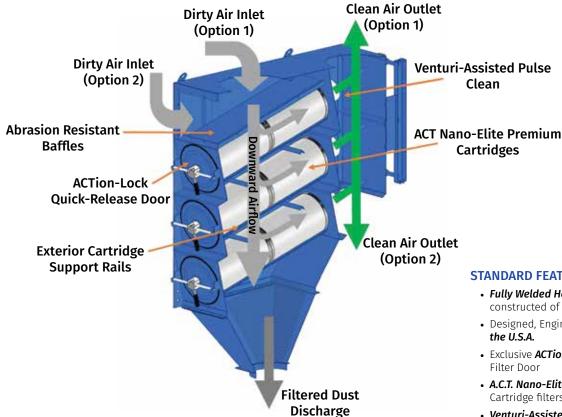


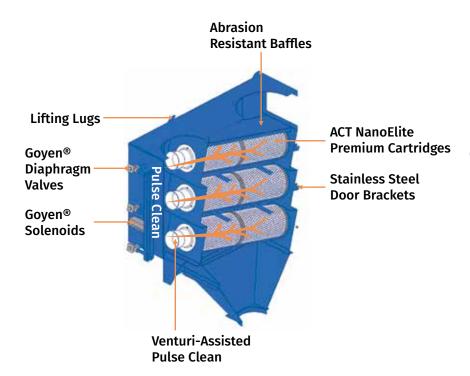






## THE ALLIE ADVANTAGE





#### STANDARD FEATURES:

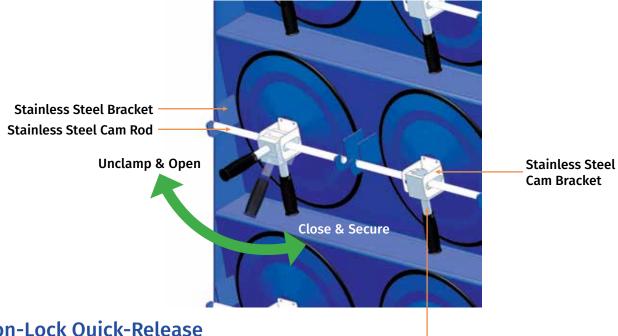
- Fully Welded Heavy Construction main unit, constructed of 7 and 10 gauge carbon steel
- Designed, Engineered, and Manufactured in
- Exclusive **ACTion-Lock** Quick-Release Filter Door
- A.C.T. Nano-Elite Nano-Fiber High Efficiency Cartridge filters with 254 sq ft media each
- Venturi-Assisted Pulse Clean system with premium Goyen® diaphragms and solenoids
- Exterior Rail Cartridge Supports prevent pulse clean obstruction
- Downward Airflow Technology assists dust particle separation
- Integral Lifting Lugs
- Material Discharge with Sealing Drum Lid
- Digital, Solid State Pulse Control with differential pressure switch for fully automatic cleaning
- Five-Year materials and craftsmanship warranty

#### **OPTIONAL FEATURES:**

- Abrasive Inlet Plenum
- Complete line of motor/blowers
- Exhaust Silencers and/or dampers
- Alternate filter media options
- · Rotary Airlocks
- · Screw Conveyors
- Explosion Vents
- · Solenoid Heater Kit
- · Custom paint color or coatings
- Multi-Module hoppers
- Steep-Sloped hoppers
- · AfterFilter housings
- Bag-in/Bag-out design for hazardous dust
- · Stainless Steel construction



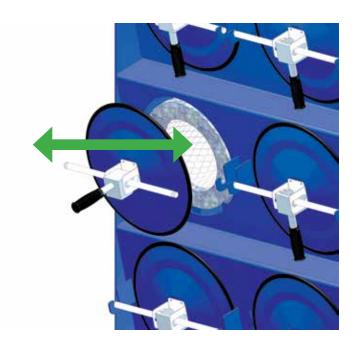




### **ACTion-Lock Quick-Release Filter Access Door**

The exclusive door design of A.C.T. Dust Collectors is simple, fast and secure.

Our years of experience with dust collection have culminated in the exclusive ACTion-Lock Quick-Release Filter Door. The simple and secure design is widely considered as the best in the industry. Using stainless steel brackets, cross rod, and a cast aluminum handle, it will stand up to the toughest environments, both outside and inside your facility. There are no knobs to turn, no moving rails, no interior yokes or threads to catch, or holes to center up—just drop in the door, and clamp down. Lift the handle and you are holding the best door the industry has ever seen.



**Cast Aluminum** 

Handle

# A.C.T. DUST COLLECTORS... ENGINEERED

With millions of cfm going through operating A.C.T. Dust Collectors every day worldwide, we have the solution to every application. Custom designed and built systems are common, and our engineering team can help find the system that's right for you.



**Abrasion Resistance** 



**Custom Color** 



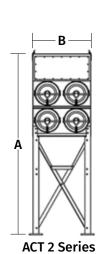
**Explosion Protection** 

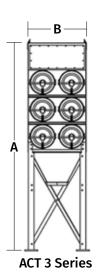


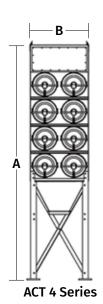
**Corrosion Resistance** 

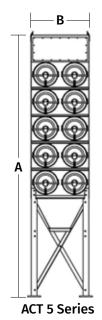


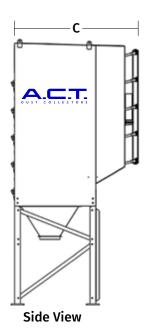
### **DIMENSIONS**











	MODEL	HEIGHT (A)	WIDTH (B)	DEPTH (C)	# OF FILTERS	FILTER AREA	
	ACT 2-2	118"	49"	57"	2	508	
	ACT 2-4	127"	40"	61"	4	1,016	
	ACT 2-8	127"	40"	87"	8	2,032	
	ACT 2-12	127"	60"	87"	12	3,048	
	ACT 2-16	127"	80"	87"	16	4,064	
	ACT 2-24	127"	120"	87"	24	6,096	
	ACT 3-6	146"	40"	61"	6	1,524	
Ī	ACT 3-12	146"	40"	87"	12	3,048	
	ACT 3-18	146"	60"	87"	18	4,572	
Ī	ACT 3-24	146"	80"	87"	24	6,096	
	ACT 3-36	146"	120"	87"	36	9,144	
Ī	ACT 3-48	146"	160"	87"	48	12,192	
	ACT 3-54	146"	180"	87"	54	13,716	
Ī	ACT 3-72	146"	240"	87"	72	18,288	
	ACT 4-16	164"	40"	87"	16	4,064	
Ī	ACT 4-32	164"	80"	87"	32	8,128	
	ACT 4-48	164"	120"	87"	48	12,192	
Ī	ACT 4-64	164"	160"	87"	64	16,256	
	ACT 4-80	164"	200"	87"	80	20,320	
Ī	ACT 4-96	164"	240"	87"	96	24,384	
	ACT 4-112	164"	280"	87"	112	28,448	
Ī	ACT 4-128	164"	320"	87"	128	32,512	
	ACT 4-144	164"	360"	87"	144	36,576	
ľ	ACT 5-20	178"	40"	87"	20	5,080	
	ACT 5-40	178"	80"	87"	40	10,160	
í	ACT 5-60	178"	120"	87"	60	15,240	
	ACT 5-80	178"	160"	87"	80	20,320	





178"

200"

ACT 5-100

25,400

## STANDARD FEATURES & AVAILABLE OPTIONS

COLLECTOR DESIGN	STD	OPT
Mild Steel Construction	Χ	
Venturi-Assisted Pulse Filter Cleaning System	Χ	
ACTion-Lock Quick Release Filter Doors	Χ	
Inlets (2) Available	Χ	
A.C.T. Nano-Elite Nanofiber Cartridges	Χ	
Dust Drawer/Tray Bottom Material Outlet		Χ
Stainless Steel Construction		Χ
High Temperature Construction		Χ
Explosion Protected Models		Χ
Direct Drive Fans		Χ
Chamber and Exhaust Silencers		Χ
Air Management Modules		Χ
Steep-Sided Hopper		Χ
Multi-Module Hopper for Single Outlet		Χ
Service Platform (OSHA compliant)		Χ
Sprinkler Coupler		Χ
Alternate Filter Media Options		Χ
After Filter Housing		Χ
HEPA/ASHRAE Filters		Χ
Damper Pack		Χ
Bag-In/Bag-Out Kit (Filter & Discharge)		Χ
High Temp (MERV 13) Filter		Χ
HEPA/ASHRAE Afterfilters		Χ

PAINT SYSTEM	STD	OPT
Primed Interior	Χ	
Multi-Coat Paint Finish	Χ	
Custom Color		Χ
Epoxy Coating		Χ
HOPPER DISCHARGE	STD	ODT
		OPT
Drum Cover and Hose	X	
Slide Gates		X
Rotary Valves and Transitions		Χ
Screw Conveyors		Χ
ELECTRICAL CONTROLS, GAUGES & ENCLOSURES	STD	OPT
Control Box w/Digital Timer in NEMA 4 Enclosure	Χ	
Control Panel with Magnetic Starter and Digital Timer Control		Χ
Control Panel with Variable Frequency Drive (VFD) and Digital Timer Control		Χ
Custom Panels		Χ
Solenoid Heater Kit		Χ
WARRANTY	STD	ОРТ

Χ

5-Year Warranty



13310 Industrial Park Blvd #195 Plymouth, Minnesota 55441





Sales@TotalAir Energy.com www.TotalAir Energy.com Phone 206.454.7070 Fax 206.892.9644 727 S. Kenyon St., Seattle, WA 98108 CUSTOM ENGINEERING

• Systems tailored to your specific needs

• Technical expertise and factory support

• Ready-to-ship parts and filters

• Professional design & engineering experts

• Numerous successful installations worldwide

Application assistance

DESIGNED, ENGINEERED, AND MANUFACTURED IN USA



www.actdustcollectors.com